

CHECKED:

HBP-1000-4-3 BLOWER PURGE DESICCANT AIR DRYER GENERAL ARRANGEMENT

DRAWING NO.

REV.

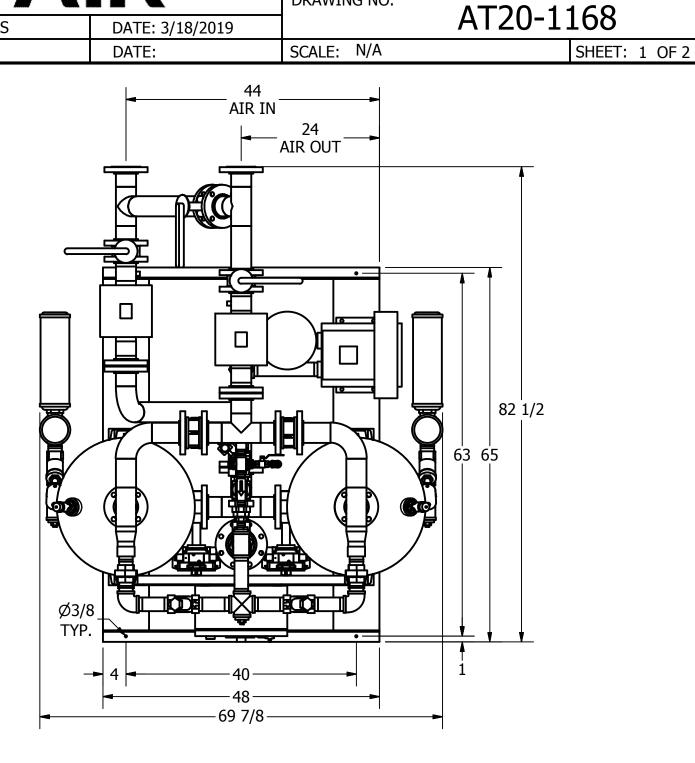
TOLERANCES UNLESS OTHERWISE SPECIFIED:

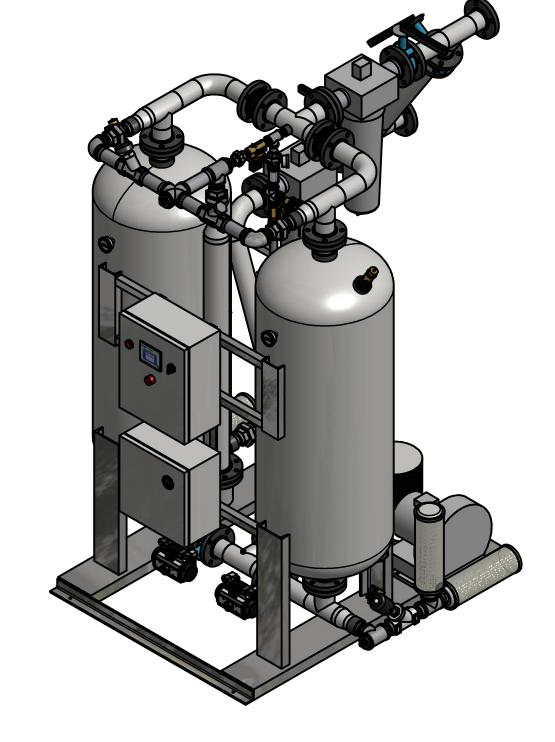
FRACTIONS = \pm 1/4 "
ANGLES = \pm 3°

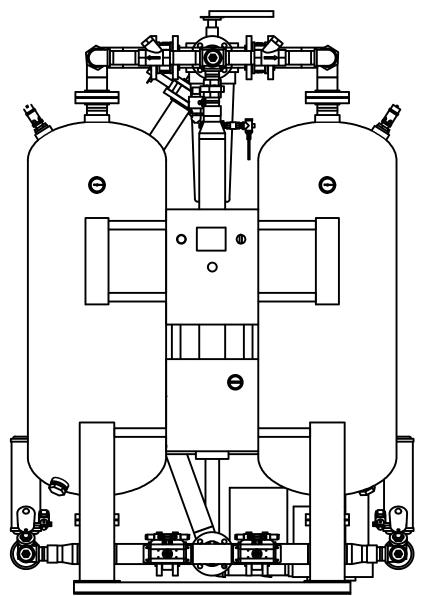
INCHES = \pm 1/2 " FINISH = 250 THE SPECIFICATIONS AND DRAWINGS DISCLOSED HEREIN ARE THE SOLE PROPERTY OF ALTEC AIR, AND SHALL NOT BE COPIED OR USED AS THE BASIS FOR SALE OR MANUFACTURE WITHOUT EXPRESS WRITTEN PERMISSION.

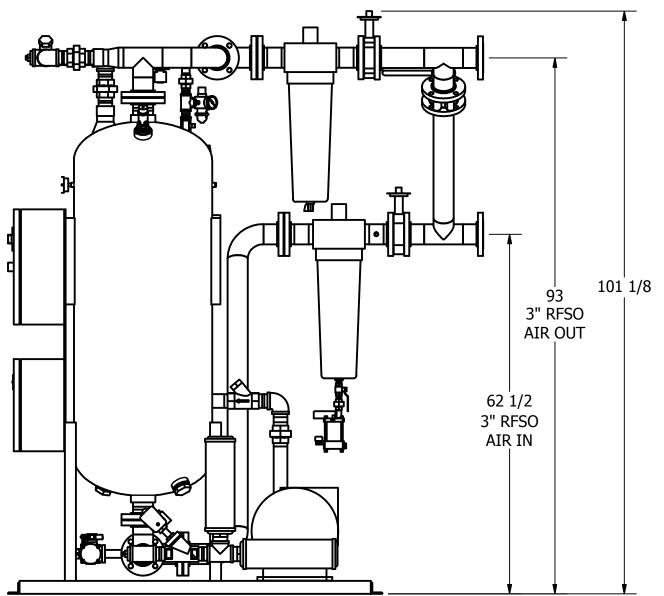
REVISION LOG

REV. ECO. DESCRIPTION DATE APPROVED
A









PRELIMINARY



DATE:

CHECKED:

SCALE: N/A

HBP-1000-4-3 BLOWER PURGE DESICCANT AIR DRYER

GENERAL ARRANGEMENT

SHEET: 2 OF 2

DRAWING NO. AT20-1168

TOLERANCES UNLESS OTHERWISE SPECIFIED:

FRACTIONS =± 1/4 "

REV.

ANGLES $=\pm$ 3° INCHES = \pm 1/2 "

FINISH = 250

THE SPECIFICATIONS AND DRAWINGS DISCLOSED HEREIN ARE THE SOLE PROPERTY OF ALTEC AIR, AND SHALL NOT BE COPIED OR USED AS THE BASIS FOR SALE OR MANUFACTURE WITHOUT EXPRESS WRITTEN PERMISSION.

REVISION LOG

DESCRIPTION REV. ECO. APPROVED DATE Α

19

PARTS LIST			
ITEM	QTY	DESCRIPTION	
1	2	CHECK VALVE, PURGE	
2	1	SOLENOID VALVE, REPRESS	
3	2	CHECK VALVE, OUTLET	
4	1	PRESSURE REGULATOR, CONTROL	
5	1	PRESSURE GAUGE, CONTROL	
6	1	SOLENOID VALVE, 2%	
7	1	PARTICULATE AFTER-FILTER	
8	1	MOISTURE INDICATOR	
9	1	DEW POINT MONITOR (OPTIONAL)	
10	2	RELIEF VALVE, TANKS	
11	1	15 KW HEATER	
12	2	PRESSURE GAUGE, TANKS	
13	2	BUTTERFLY VALVE, INLET	
14	1	CHECK VALVE, BLOWER	
15	1	COALESCER PRE-FILTER	
16	1	ZERO LOSS DRAIN	
17	2	ANGLE BODY VALVE, EXHAUST	
18	2	MUFFLER, EXHAUST	
19	1	5 HP BLOWER	
20	1	BLOWER FILTER	
21	3	MANUAL BUTTERFLY VALVE, BYPASS	
22	1600 LBS	DESICCANT	

PRELIMINARY